



3M[™] Scotchlite[™] Reflective Material

An overview of CAN/CSA Z96-2015 High-visibility safety apparel standard



Index

Intro	3
Elements	3
Classification of Garments	3
Garment Class Examples	4
Alternative Designs	5
Stripes/Bands Configuration	6
Stripes/Bands Requirements	6
Patches and Lettering	6
Chromaticity and Luminance	7
Flame Resistant Criteria	7
Label Requirements	8
Selection, Care and Use	8
Summary	9

Introduction

Standards for personal protective equipment are developed by CSA with the support of many Canadian employer/labour users, producers, special interest groups and regulators. The CAN/CSA Z96-15 addresses high visibility safety apparel, an area where consistency in Canadian regulations and standards was necessary.

CAN/CSA Z96-15: Elements

Classification of High Visibility Garments

• Three classes of garments

Garment Design Criteria

- Trim placement to enhance visibility and safety
- Apparel design considerations for emergency first responders

Background material - Daytime Visibility

• Performance tests and colour specifications

Retroreflective material - Nighttime Visibility

• Performance specifications

FR issues

 Special design and performance allowances for garments intended for FR applications

Certification and Labels

• Self-Declaration • Detailed Garment Labels

Classification of Garments

	Class 3 Apparel	Class 2 Apparel	Class 1 Apparel
Description of Minimal Coverage	Class 2 apparel plus bands encircling both arms and both legs. These bands shall be composed of combined performance stripes/ bands or a combination of retroreflective and background material.**	Full coverage of upper torso (front, back, sides and over the shoulders*). Minimum side coverage of 50% from bottom edge of garment to shoulder point. (apparel design allowances for emergency first-responder HVSA Class 2 and Class 3)	Basic harness or stripes/ bands over the shoulder(s) and encircling the waist.
Background material minimums	See Above	See Above	0.14 m² (minimum) (217 in²)
Retroreflective or combined performance material used in conjunction with background material	0.20 m² (310 in²)	0.13 m² (202 in²)	0.10 m² (155 in²)
Photometric performance	Level 2	Level 1 or Level 2	Level 1 or Level 2
Combined-performance material without background material			0.20 m² (310 in²)
Photometric performance			Level 1 or Level 2

^{*} As a special case, bib-style overalls are recognized as Class 2. Bib-style overalls are not required to have retroreflective material over the shoulders, but may include retroreflective or combined-performance material around the legs.

^{**} Retroreflective or combined-performance materials used on garments intended for FR protection applications may be performance levels lower than Levels 1 and 2. As a minimum, they shall meet performance levels (Level FR) specified in Table 7.

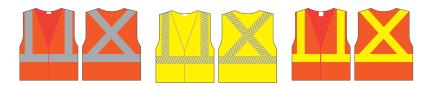
CAN/CSA Z96 Garment Classes

Class 1 Apparel




Basic harness or stripes/bands over the shoulder(s) and encircling the waist.

Class 2 Apparel



Full coverage of upper torso (front, back, sides and over the shoulders). Minimum side coverage of 50% from bottom edge of garment to shoulder point.

Class 2 Apparel (Special Case)



As a special case, bib-style overalls are recognized as Class 2 apparel. Retroreflective material over the shoulder is not required.

Note: The leg bands shown here are optional.

CAN/CSA Z96 Garment Classes (cont.)

Class 3 Apparel



Class 3 apparel is Class 2 apparel plus arm and leg bands. These bands shall be composed of combined performance stripes/bands or a combination of retroreflective and background material.

Class 3 Apparel (Minimum)



Class 3 apparel is Class 2 apparel plus arm and leg bands. These bands shall be composed of combined performance stripes/bands or a combination of retroreflective and background material.

CAN/CSA Z96 Alternative Garment Designs

Class 2



Class 3



Stripes/Bands Configuration



Stripes/bands shall be laid in the following distinctive standardized pattern:

- A symmetric "X" on the back extending from the shoulders to the waist.
- Two vertical stripes on the front extending over the shoulders and down to the waist.
- A waist-level horizontal stripe/band fully encircling the HVSA.
- For Class 3 apparel additional stripes/bands encircling both arms and both legs shall be added.
- Compliant non-continuous stripes/bands (segmented) are allowed.

Note: Hoods in the lowered position should not hide the required stripes/bands

Stripes/Bands Requirements



- All stripes/bands shall be not less that 50 mm in width.
- Gaps for fastening or seams shall not exceed 50 mm.
- Multiple stripes/bands must be spaced a minimum of 50 mm apart.
- Stripes/Bands near edges shall not be placed less than 50 mm from edge.
- Horizontal stripes/bands placed on sleeves or pant legs shall encircle the arms or legs.
- Horizontal stripes/bands on the legs shall be placed at or below the knee.
- If arm and leg bands on Class 3 apparel are composed of retroreflective then there must be 50 mm of compliant background material on one side or 25 mm on either side of the retroreflective stripes/bands.

Patches and Lettering

Section	CSA Z96-2015
Non retroreflective	Total area < 105 cm². If on the front of the garment a maximum of 25 cm² of either or both of the reflective stripes/bands may be covered. The reflective stripes/bands cannot be covered if on the back of the garment.
Retroreflective	Total area < 500 cm² and placed anywhere on the garment but cannot obscure the recognizable pattern of the stripes/bands.



Chromaticity and Luminance

Fluorescent and combined performance materials shall comply with one of the 3 colours in Table 2. Bright background materials shall comply with one of two colours specified in Table 3.

Flame Resistant Allowance for Class 1 Level FR Apparel Only

Bands/stripes with both retroreflective and fluorescent materials where the retroreflective is no less than 19 mm. The retroreflective shall meet the photometric requirements found in Table 5 (Level 2). This garment will be called Class 1 Level FR.

Flame Resistant Garments – Examples

Class 1/Level FR



The design of the stripes or bands on the garment should also comply with Clause 4.4.2.1

Class 3/Level 2



Label Requirements

Safetywear Co. **Utility Coverall - Model 1000**

3M™ Scotchlite™ Reflective Material -8940 Silver Industrial Wash FR Fabric

Size: Extra Large CAN/CSA Z96 Class 3 Level 2

FR Bright Orange-Red











Machine wash warm, 60°C (140°F) Only non-chlorine bleach, if needed Tumble dry low Iron medium Dry-clean normal

(An example of an acceptable label)

Selection, Care and Use

- Evaluate the workplace background or the environment
- Consider the work conditions (e.g. indoor or outdoor?)
- Calculate the degree of exposure to hazards
- Speeds of vehicles (warning distances and times)
- Existing engineering and administrative hazard controls
- Compatibility with other PPE used
- Sight lines of vehicle operators
- Special occupational needs

Purchasers of HVSA (High-Visibility Safety Apparel) should request proof of compliance to the CSA Z96 standard. Refer to CSA Z96-15 Annex A for information on the guidelines for selection, use and care of HVSA, including a HVSA selection process.



CAN/CSA Z96-15: Summary

Minimum trim width:

• 50 mm

Stripes/bands pattern:

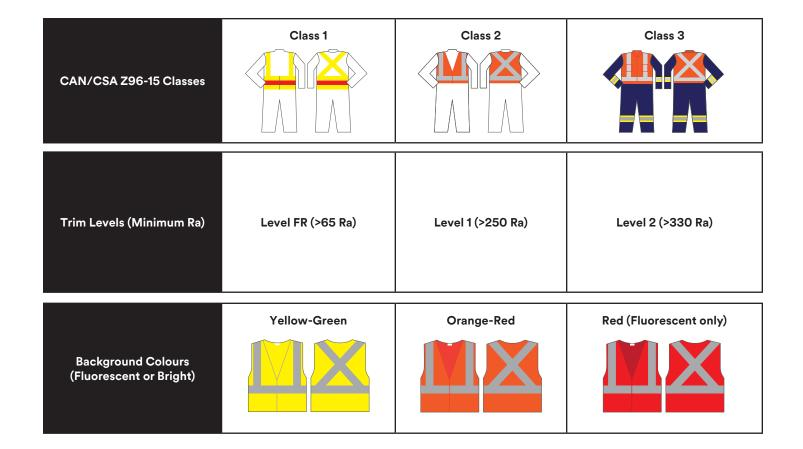
- Symmetric "X" on the back
- Two vertical stripes on the front
- Waist-level horizontal stripe extending entirely around garment

Others:

- Gaps for fastening or seams shall not exceed 50 mm
- Bands must be placed no closer than 50 mm from edges

- ID Patches and Lettering
 - Retroreflective not greater than 105 cm²
 - Non-retroreflective not greater than 500 cm²
- Examples of manufacturer's compliance declaration forms
- Full body bright or fluorescent coverage provides better conspicuity than partial body coverage
- Coverage of 360° around the body provides better conspicuity in all viewing directions
- Contaminated or dirty retroreflective materials provide lower conspicuity
- For optimal performance, garments should be maintained in accordance with the manufacturer's instructions







This summary was prepared by the 3M Canada Personal Safety Division. It does not in any way represent an official, legal nor complete interpretation of the referenced standard and there is no representation, warranty, guarantee or other obligation of 3M Canada Company or its employees arising out of its contents. Should specific questions arise, the regulation/standard itself should be reviewed and relied upon, and legal counsel consulted where appropriate, rather than relying upon this summary.

Important Notice to User

This brochure is a general guide only. A copy of the CAN/CSA Z96-15 standard can be purchased from the Canadian Standards Association online store at www.csa.ca



Personal Safety Division 3M Canada P.O. Box 5757 London, ON N6A 4T1 1-800-267-4414 3M.ca/Safety 1-800-3M HELPS (1-800-364-3577) www.3M.com/ca/besaferbeseen